


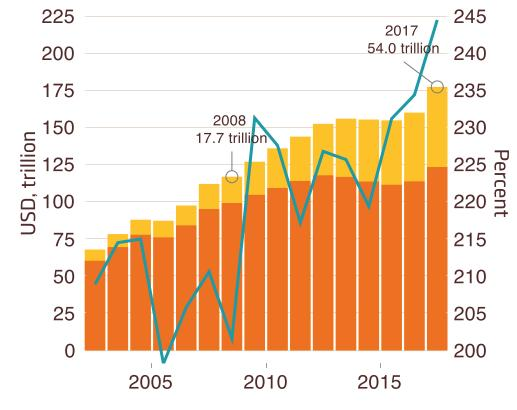
Global and local economic outlook

Nerijus Mačiulis 2018 11 20



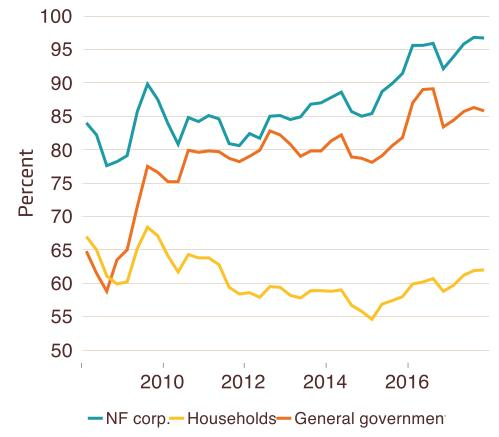
<u>1. Total global debt: \$177tn -> \$250tn</u>

Non-financial sector debt



- World debt % of GDP, rhs Emerging, lhs Advanced, lhs

World debt % of GDP



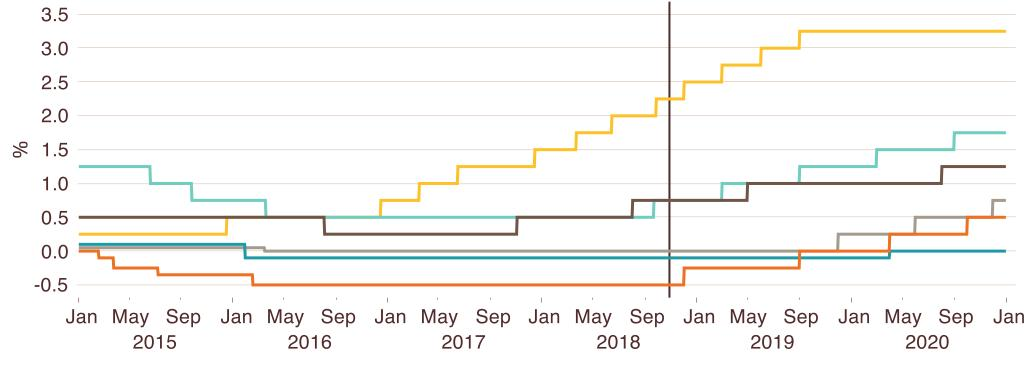
Sources: Swedbank Research & Macrobond

Sources: Swedbank Research & Macrobond

Borrowing costs are on the rise

Central bank policy rates and Swedbank forecasts

Central bank policy rates and Swedbank forecasts

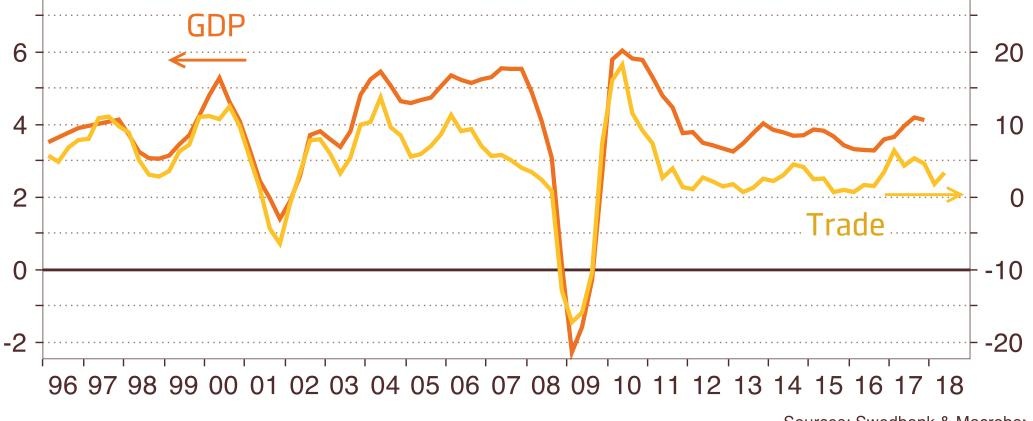


- Riksbank- BOE- Norges Bank- BOJ- Fed- ECE

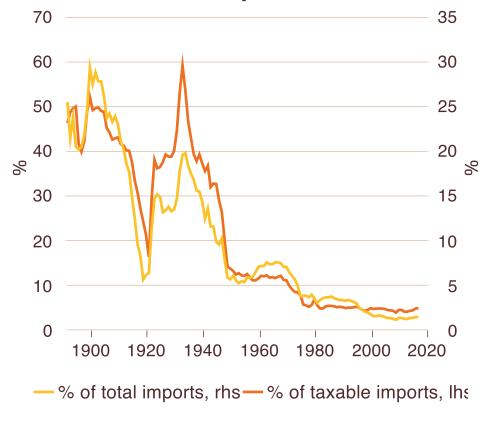
Sources: Swedbank Research & Macrobond

2. Unwise economic policy (trade wars)





Trade liberalization has lasted for 70 years



US income from import taxes

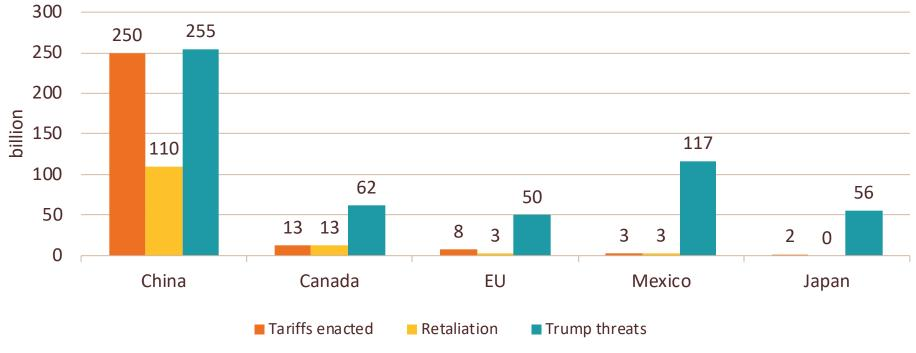
Sources: Swedbank Research & Macrobond

International trade, % of global GDP

Sources: Swedbank Research & Macrobond

Protectionism is on the rise

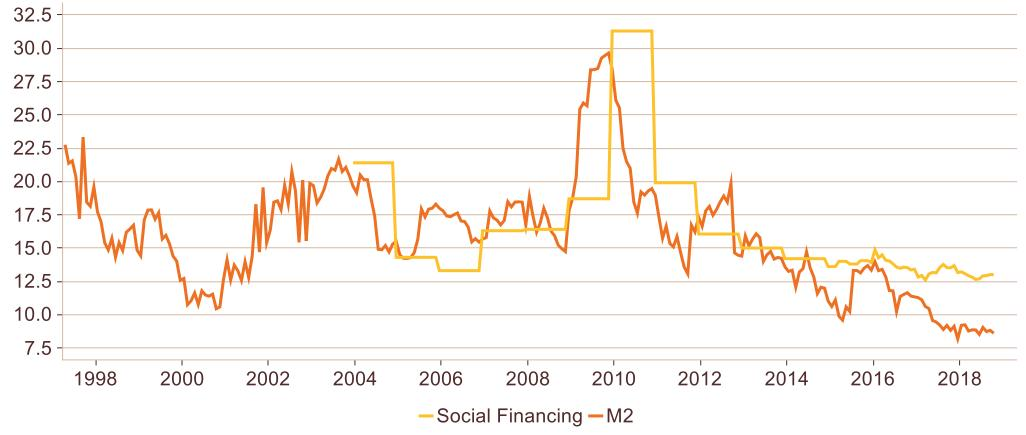
Trump's trade fight by country Value of traded goods, USD, billion



Source: Swedbank Research

China tried to curtail credit growth, but it is much harder to do when you are in a trade war

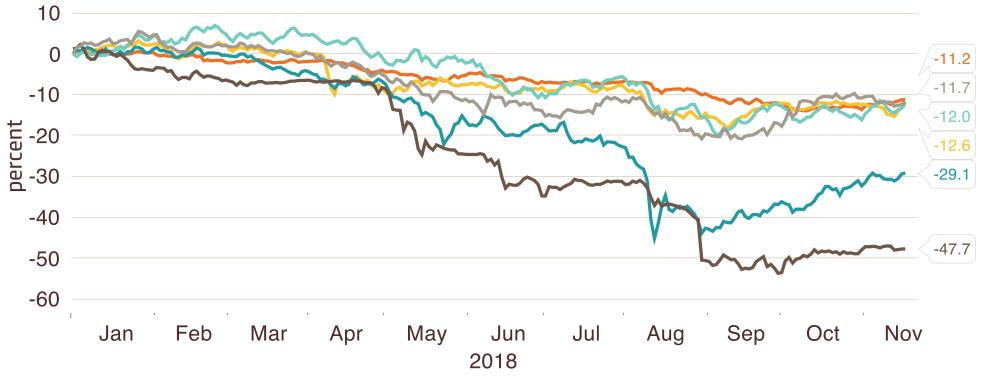
Money and credit supply in China, yoy, %



Source: Swedbank Research & Macrobond

3. Overheating or overleveraged emerging economies, contagion

Emerging market exchange rates, change ytd, %



- Real-Argentinian peso-SA rand-Turkish lira-Russian ruble-Indian rupee

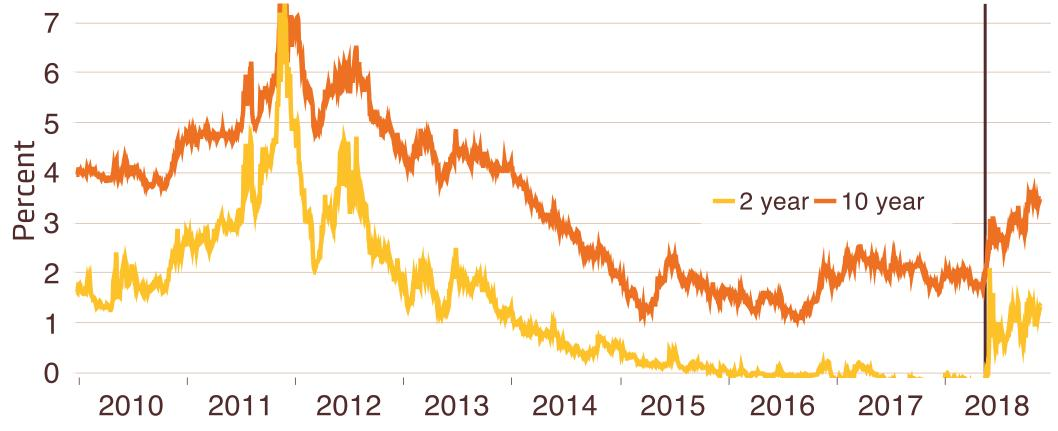
Sources: Swedbank Research & Macrobond

4. Luigi di Maio and Matteo Salvini



The price of bad intensions



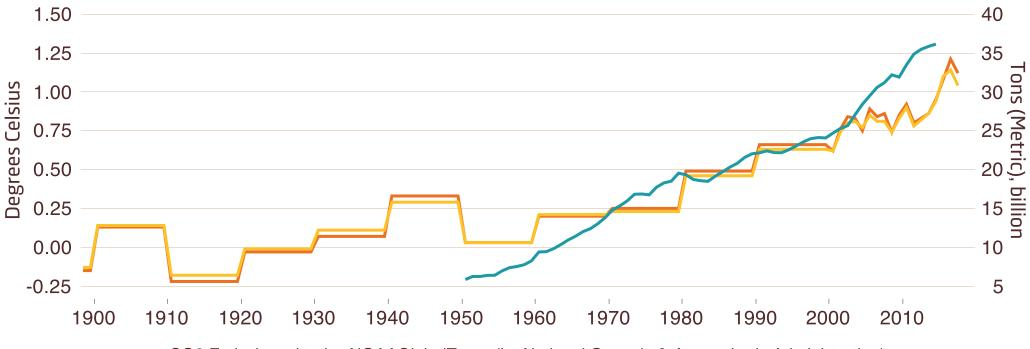


Sources: Swedbank Research & Macrobond

5. Climate change: who's problem is it?

Extreme weather conditions to recur more often

Global CO2 emissions & deviation from avg. temperature 1850-1899



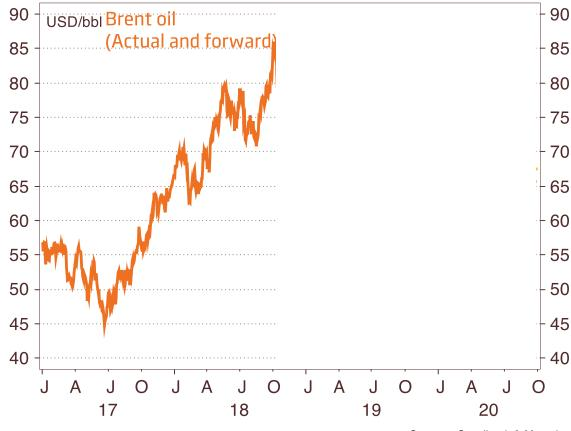
- CO2 Emissions, kt, rhs- NOAAGlobalTemp (by National Oceanic & Atmospheric Administration),

-GISTEMP (by NASA Goddard Institute for Space Studies), Ihs

Sources: Swedbank Research & Macrobond

Will oil hit \$100 or...?

Oil: Spot and Forward curve







Is \$100 Oil Inevitable?

Forbes - 2018-10-29

Wall Street Journal - 2018-10-08 A hot streak in the oil market is setting off a wave of bets on how high prices can go. With **crude prices** rallying for four straight weeks, trading of ...

Bloomberg: "Rising oil prices are prompting forecasts of a return to \$100 a barrel for

File Si

The winners and losers of \$100 oil Financial Times - 2018-10-08 Since the 1990s, oil prices have spiked above \$100 per barrel only a handful of

times. Once in the beginning of 2008, and for a longer stretch ...

the first time since 2014, creating both winners and losers ...



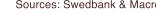
The global economic impact of **\$100 oil** 'isn't trivial': Here are the likely ... CNBC - 2018-10-11 The prospect of an abrupt supply shock in the energy market is making investors

increasingly nervous about the possibility of oil prices soaring ...

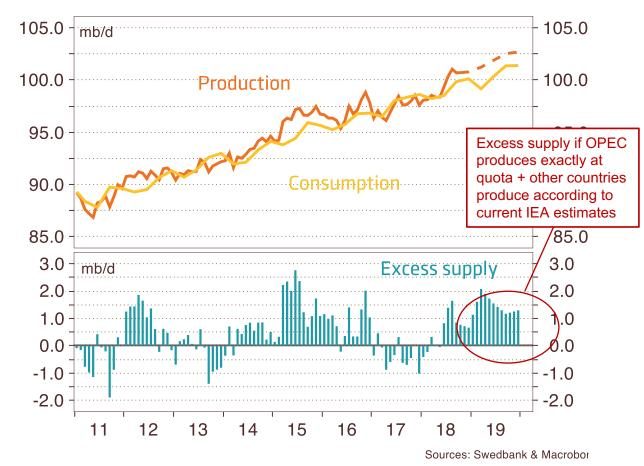
Why one should expect rising prices with excess supply?

Global Oil Production Growth





Global Oil Market Balance

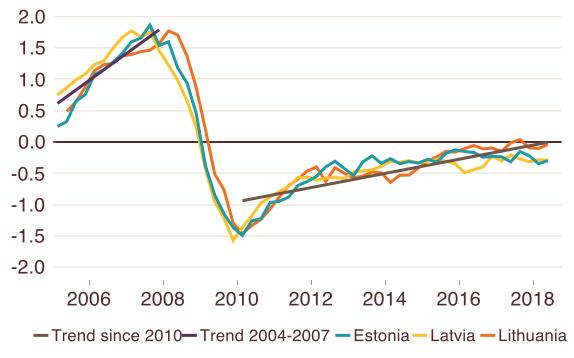


Are Baltic countries overheating?

Are Baltic economies overheating?

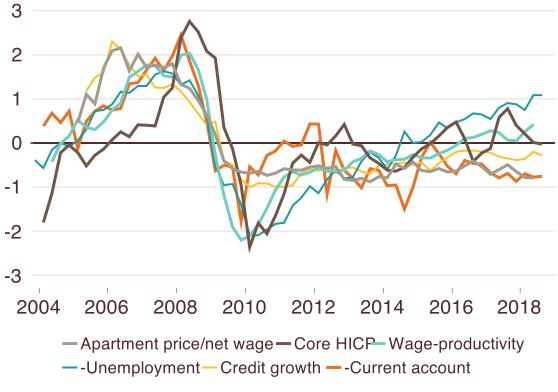
Economy Heat Index

Average of underlying indicators z-scores



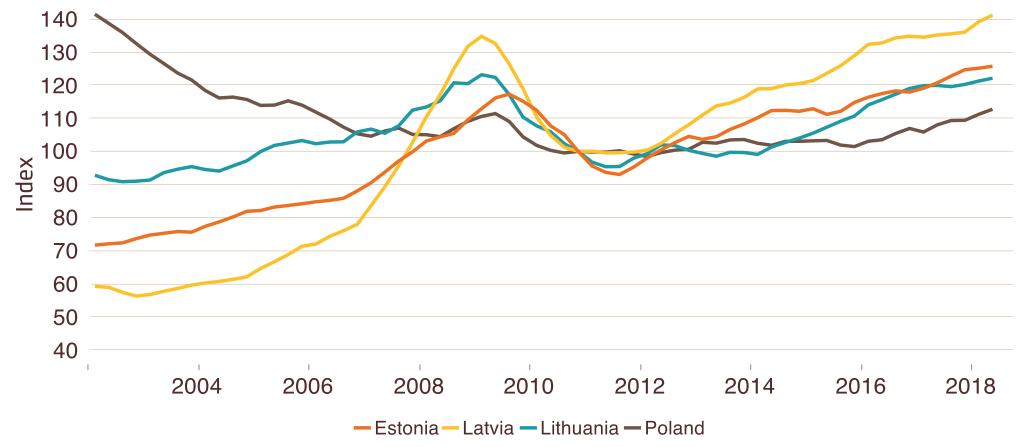
Sources: Swedbank Research & Macrobond

Z-scores of factors, LT



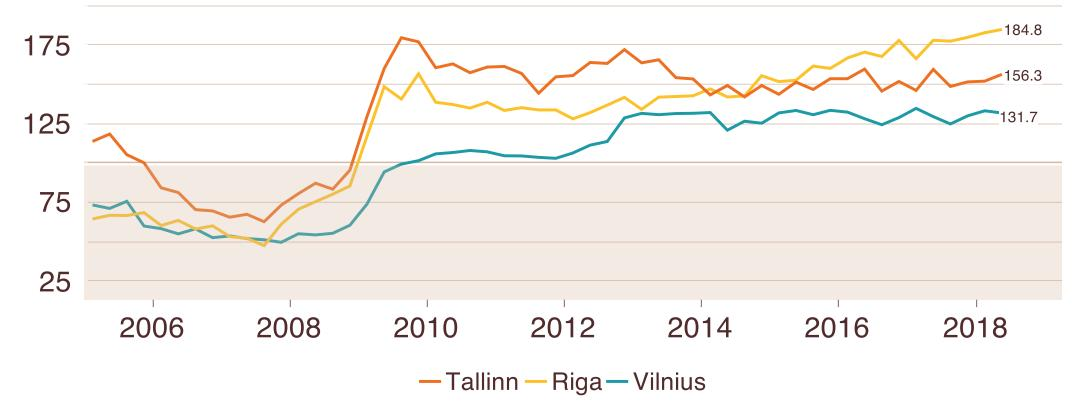
Sources: Swedbank Research & Macrobond

The gap between wage and productivity growth Unit labour cost in manufacturing, 2010=100



Sources: Swedbank Research & Macrobond

Housing affordability is high, but... Housing affordability index

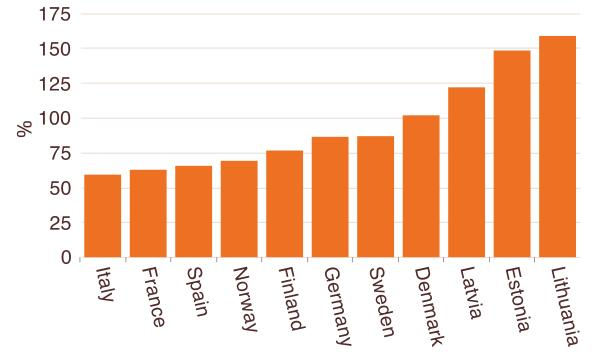


Sources: Swedbank Research & Macrobond

Openness is not a bonus during the trade war

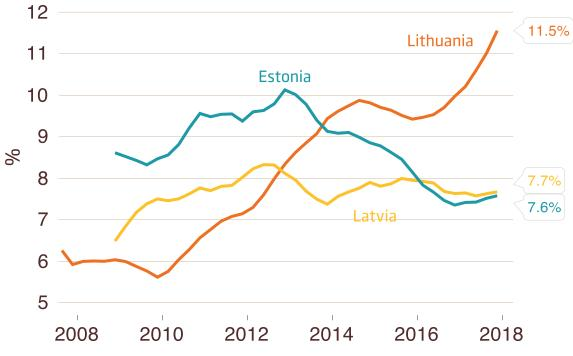
Openness of EU countries

Total exports and imports, percent of GDP, 2017



Eksport of transport services

% of GDP, 1 year MA



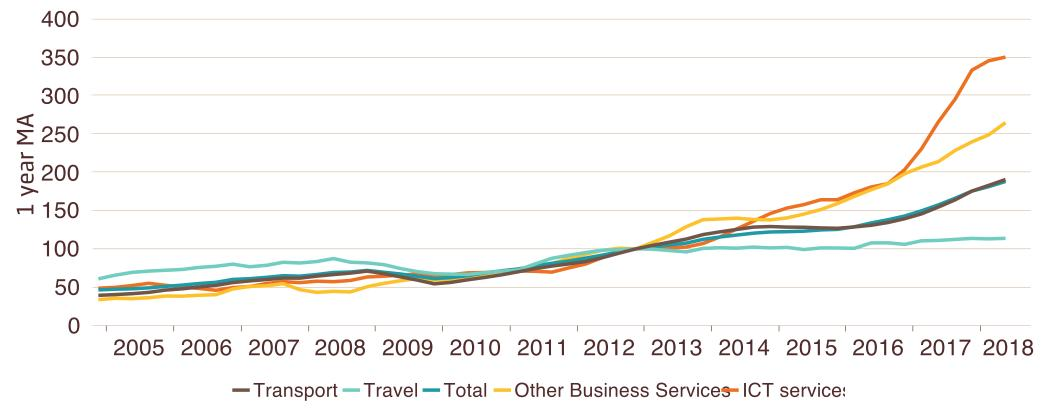
Sources: Swedbank Research & Macrobond

Sources: Swedbank Research & Macrobond

© Swedbank Info

Export of services has exceeded 20% of GDP

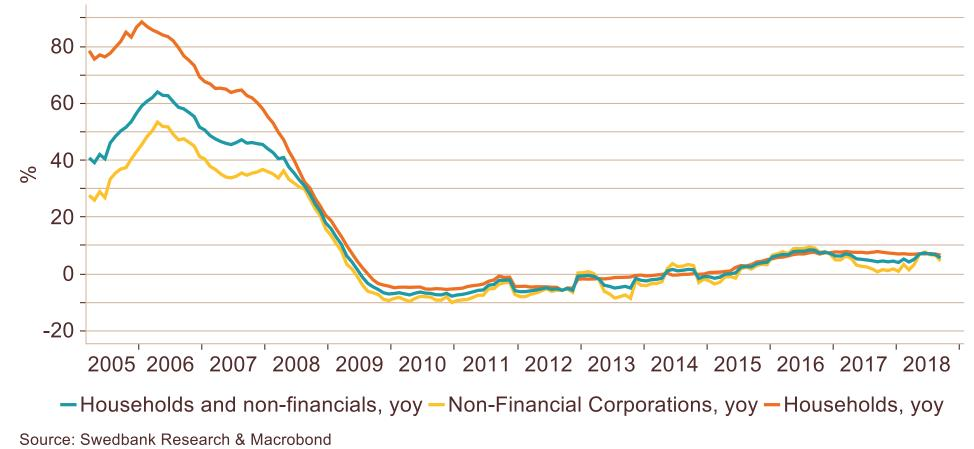
Export of high value added services has been expanding rapidly Index 2012=100



Sources: Swedbank Research & Macrobond

Healthy credit growth

Loan stock of households and non-financial corporations (YoY, %)



Households are not overly exposed



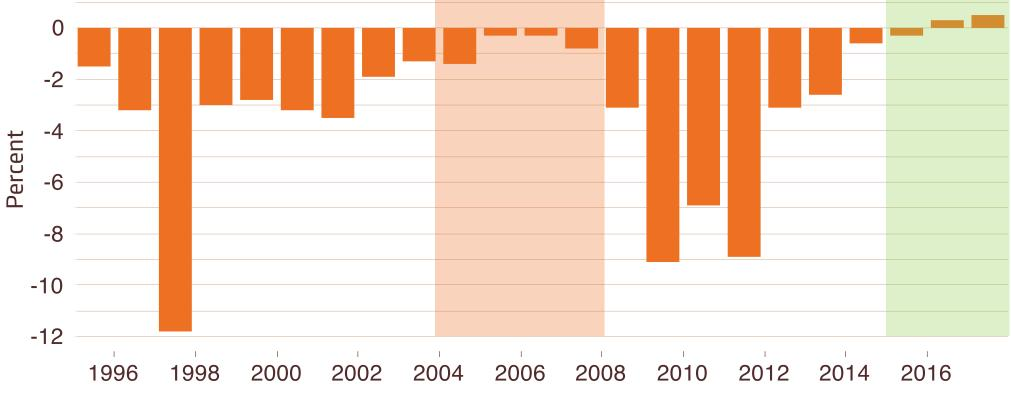
Household debt to income, %

Source: Swedbank Research & Macrobond

Fiscal policy is not too pro-cyclical

Largest budget surplus in modern history

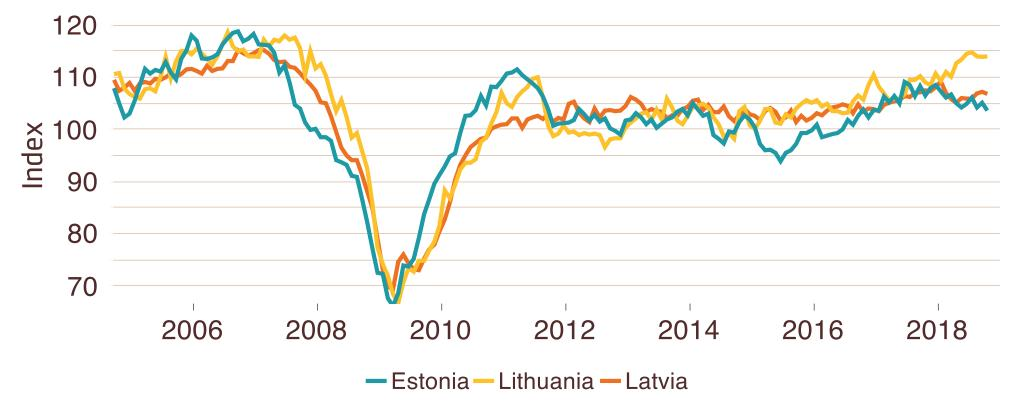
General government surplus/deficit, % of GDP



Sources: Swedbank Research & Macrobond

No panic. Yet.

Economic sentiment indicator



Sources: Swedbank Research & Macrobond

Thank you!

Swedbank